Hotels & Hospitality Overview INDIA



HVS ANAROCK

Hotel Sector Key Stats (India Average)		May 2020	M-o-M (%)	Y-o-Y (%)
() () () () () () () () () () () () () (ADR	₹3,353	-18.5	-37.5
0	Occupancy	14.3%	22.2	-76.7
Ĩ	RevPAR	₹481	-0.2	-85.4

Occupancy Decline¹

India & Other Key Asian Markets

Singapore	-8.9%	
China	-36.2%	
Malaysia	-63.4%	
India	-76.7%	
Thailand	-79.0%	

¹Occupancy % change May 2020 vs May 2019

Key Highlights



2

Domestic flights in India resumed operations on 25th May 2020.

The Gol, as a part of its calibrated exit from the lockdown has permitted hotels and restaurants to reopen. The state governments have been given the full authority to issue their own independent guidelines & SOPs for the reopening.



4

Even though hotels have reopened, demand is low, which continues to negatively impact the sector.

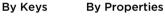
The Gol, like its global counterparts, is contemplating air travel bubbles with several countries including the US, Germany, and France, etc.

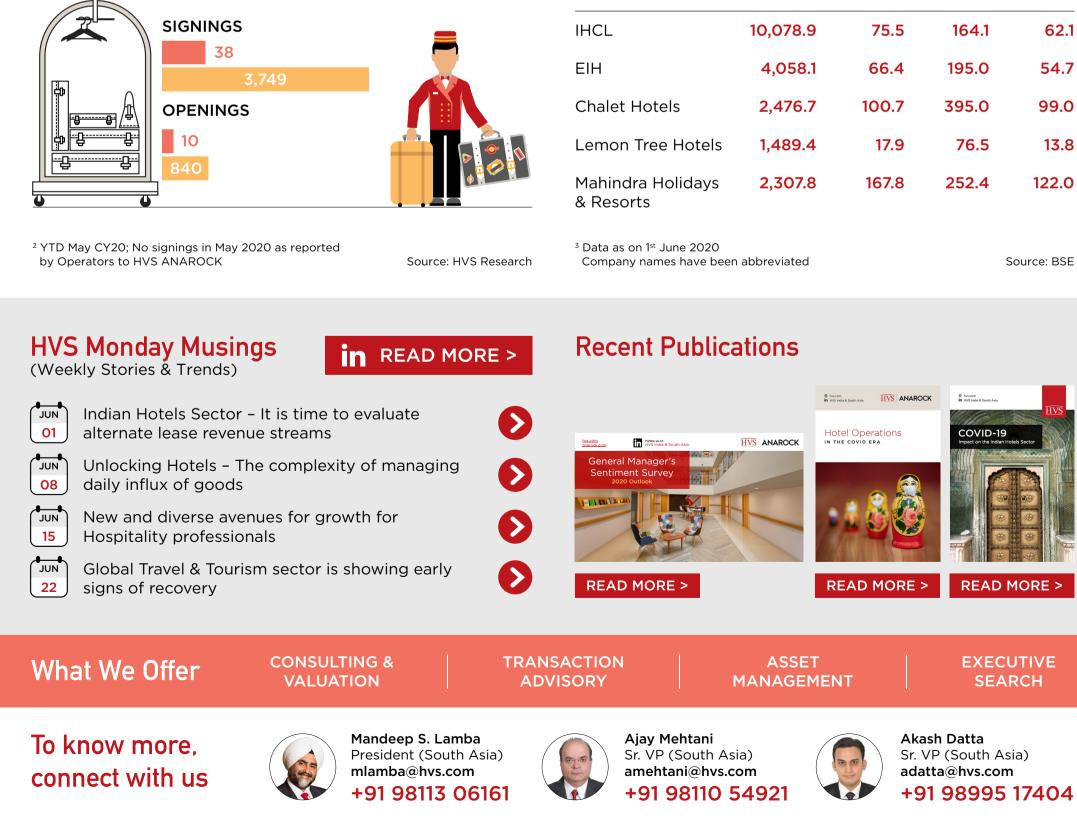
May 2020 data

Branded Hotels²

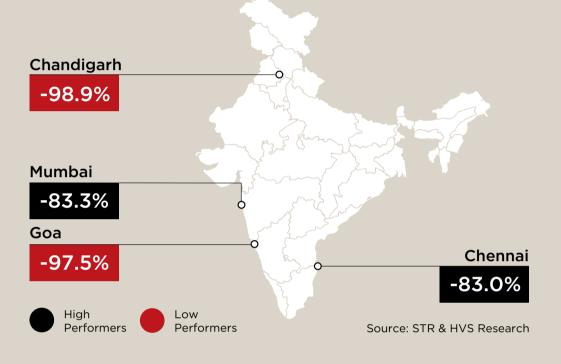
Openings & Signings







Top 2 High & Low Performing Markets RevPAR (Y-o-Y)



Share Price Movement³

Company	Market Cap (₹ Cr)		52-week High (₹)	52-week Low (₹)
IHCL	10,078.9	75.5	164.1	62.1
EIH	4,058.1	66.4	195.0	54.7
Chalet Hotels	2,476.7	100.7	395.0	99.0



t: +91 124 488 55 80

©2020 HVS ANAROCK Hotel Advisory Services Pvt. Ltd. All rights reserved.

Disclaimer: All information contained herein is from sources deemed reliable. HVS ANAROCK makes no statement, representation, warranty or guarantee as to the accuracy, reliability or timeliness of the information provided. STR republication or other re-use of this data without the express written permission of STR is strictly prohibited.